

1000 Danie Assaulta

Balance Sheet - November 2024

	1000 · Bank Accounts					
	1029 · Colotrust - Auxiliary Fund	2,996.01				
	1025 · Colotrust - Gen Op Fund	844,362.90	3010 · Capital Reserve	6,580.22		
	1028 · Colotrust - Reserve Fund	209,126.20	3012 · Grant Match Reserve	•	Note: Reserved	
	1027 · Colotrust - Apparatus Fund	30,125.71		20,000.00	amount differs from	
	1026 · Colotrust - Pension Fund	46,849.16	3014 · Reserved for Payroll/Operating	106,902.33	Acct 1028 by	
	1010 · Checking-7493	17,245.00	3016 · Reserved for Sick/Vac	37,300.39	\$3,583.26, interest	
	1015 · Savings/Regular-4453	42,456.87	3018 · Reserved for Water Systems	5,000.00	to be accrued.	
	Total 1000 · Bank Accounts	1,193,161.85	3020 · Reserved for Tabor	29,760.00		
Accounts Receivable A			Accounts Payable			
	1100 · Accounts Receivable	-1.00	2000 · Accounts Payable	2,084.88		
	1110 · Wildland Fire Billing	108,844.80				
	1115 · Accts Receivable Inspection	21,822.42				

Total \$1,035,642.12 Unreserved Funds

Items of note:

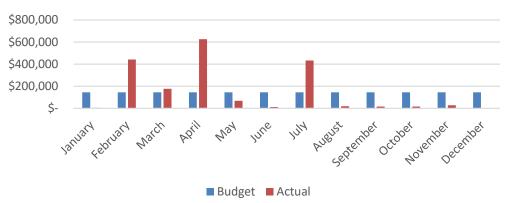
- Total Unreserved =
 (Total Bank Accounts, Receivables) (Reserve Fund, Apparatus Fund, Pension Fund, Payables)
- 2) Last year in August 2023: \$611,983.69



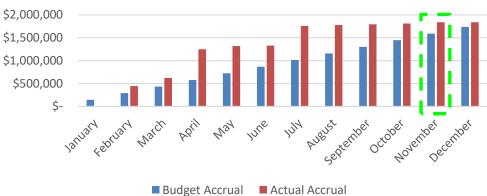
Income – November 2024

	Nov 24	Budget	\$ Over Budget	% of Budget
Income				
4082 · Medical Training	0.00	0.00	0.00	0.0%
4030 · Sale of Vehicles	0.00	0.00	0.00	0.0%
49900 · Uncategorized Income	0.00	0.00	0.00	0.0%
4010 · Cistern Revenue	0.00	0.00	0.00	0.0%
4015 · DDA-Share	0.00	0.00	0.00	0.0%
4020 · Donations	500.00	0.00	500.00	100.0%
4025 · Interest Income	4,846.23	0.00	4,846.23	100.0%
Total 4100 · Tax Rev	21,632.61	142,389.18	-120,756.57	15.19%
Total Income	26,978.84	142,389.18	-115,410.34	18.95%
Other Income				
Total 4380 · Fire Inspection	978.00	166.67	811.33	586.79%
4370 · Medical Supplies	0.00	0.00	0.00	0.0%
Total 4360 · Medical Training	0.00	0.00	0.00	0.0%
Total 4400 · Wildland Fire Fighting Reimburs	98,421.51	0.00	98,421.51	100.0%
Total 4300 · Other Income	99,399.51	166.67	99,232.84	59,638.51%









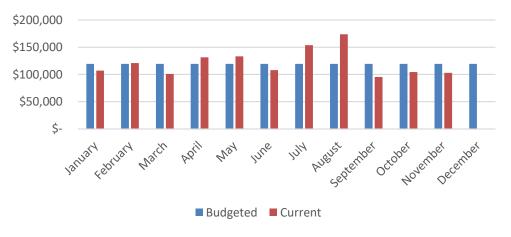
To date received \$7.8K (fire inspection), \$11.1K (EMR training), \$2.5K (Cistern revenue) + \$10.3K (Grants) + \$12.3K(ST1 Claim) + \$4.0K (eq. sale), \$165.1K (wildland fire fighting)



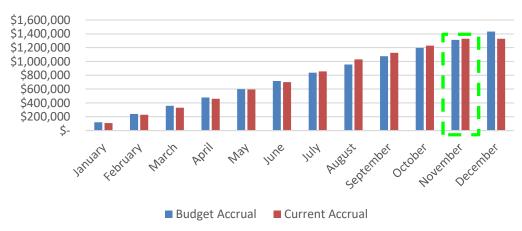
Expense – November 2024

	Nov 24	Budget	\$ Over Budget	% of Budget
Expense				
66900 · Reconciliation Discrepancies	0.00	0.00	0.00	0.0%
Total 9000 · CAPITAL OUTLAY	5,793.18	0.00	5,793.18	100.0%
Total 6000 · ADMINISTRATION	75,598.64	90,921.22	-15,322.58	83.15%
Total 6670 · COMMUNICATIONS	11.40	3,000.00	-2,988.60	0.38%
Total 6680 · EMERGENCY MEDICAL SERVICES	572.92	2,724.76	-2,151.84	21.03%
Total 6700 · FIRE FIGHTING	9,204.55	8,383.35	821.20	109.8%
Total 6850 · Fire Inspection Program	309.53	0.00	309.53	100.0%
Total 6860 · MEMBERSHIP	13,202.13	2,083.34	11,118.79	633.7%
Total 6890 · Training	848.73	4,713.56	-3,864.83	18.01%
6999 · Uncategorized Expenses	647.37	0.00	647.37	100.0%
Total Expense	106,188.45	111,826.23	-5,637.78	94.96%

Expenses BVA Monthly



Expenses BVA Monthly Accrual

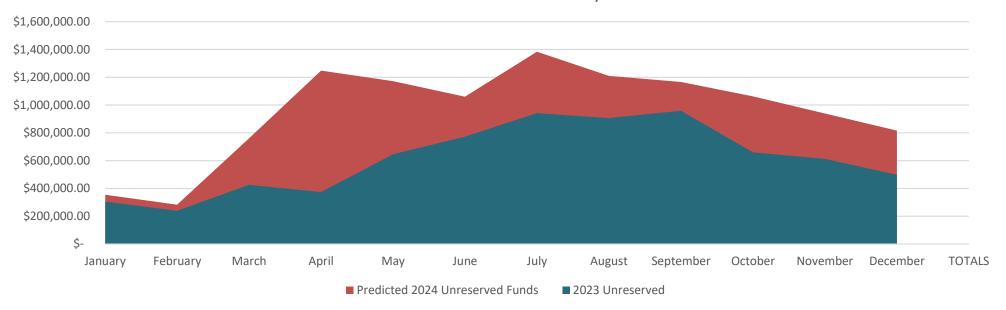


- \$13K underspent for January (revised)
- \$1.1K underspend for February
- \$9.2K underspend for March (revised)
- \$11.9K overspent for April (revised)

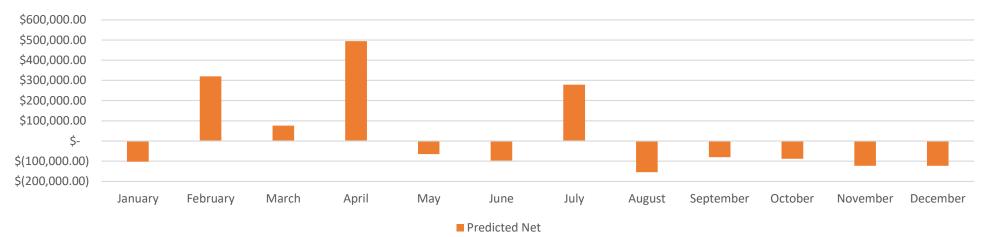
- \$38.2K overspent for May
- > \$11.7K underspent for June
- > \$34.1K overspent for July
- > \$54.3 overspent for August
- \$24.1K underspent for September
- \$15.1K underspent for October
- > \$16.5K underspent for November
- > YTD overspent by ~\$16.7K

Cash Prediction - November 2024

Predicted Unreserved Funds by Month



Actual to Date, Predicted Net Income by Month



NEDERLAND FIRE Summary – November 2024

- Nederland fire funds continue to be in good shape for upcoming expense haul.
- > Cash predictions still looking good for early 2025 expenses in January/February. We look to have a cash balance of ~\$800K end of year.
- ➤ 2025 budget was submitted!